# INOVANCE

# **GL20 Series**

#### Compact, flexible, high-speed distributed I/O system



- Compact footprint
- Easy installation, wiring and replacement
- Fast response times (microsecond range)
- Conformal coating compliant with 3C3 and 3S2
- Multiprotocol

Ether**CAT** 











#### **GL20** expansion modules



NEW generation slim and compact distributed I/O system from **INOVANCE**, with faster response times, easy connection via spring clamp terminals, and a wider offer of communication protocols and I/O expansion modules, compared to previous generations.

Firmware update can be done • through TYPE-C USB port, to connect the PC with the firmware update tool INOVANCE




Independent status diagnosis LED

indicators; coloured letters for quick

**D-BUS connector design** with gold plated terminals to give high protection against corrosion



**Redundant power supply** terminals (left and right internally shorted) for easy daisy chain connection



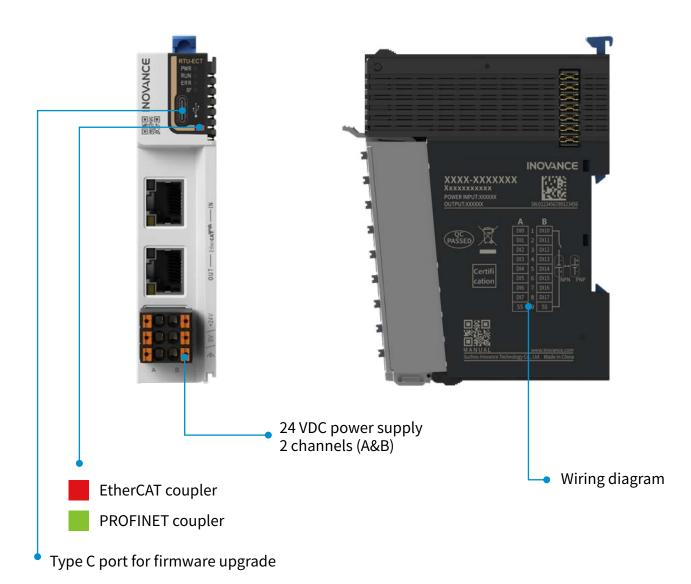
**Removable terminals** to allow **quick** module replacement without disconnecting cables

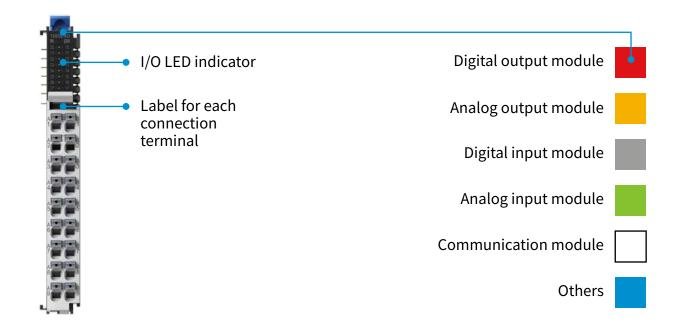
Push-in terminals with large aperture to fit various types of cables and allow easy wiring





100 M local bus






#### **GL20 expansion modules**



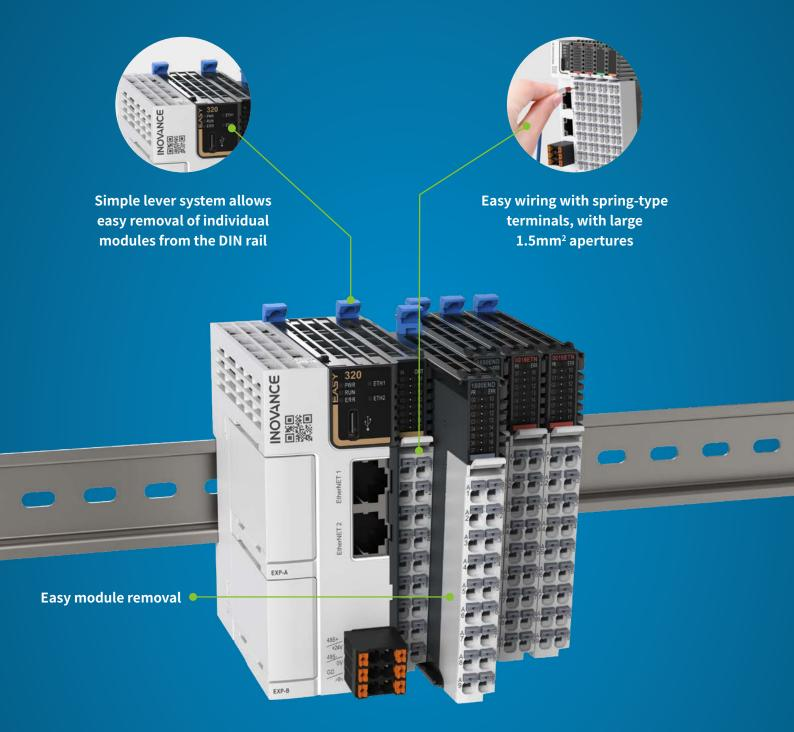
#### **Compact Size**

Saves 2/3 of the space in the cabinet compared to the previous generation I/O series



24mm

### **Compact design and tool-free wiring**







**Removable terminals** minimizes installation errors

**GL20 EtherCAT bus coupler** 





Min. cycle time of 125 microsecondsAllows EtherCAT alias configuration

USB-C port for firmware upgrade

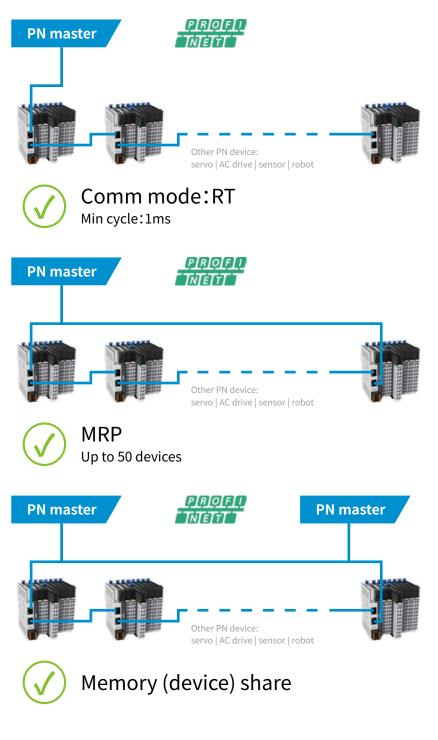
The bus coupler module supports up to 16 I/O expansion modules. If more than 16 modules are required, an additional GL20-PS2 power supply module is needed. To find the optimal solution, please consult with your local Inovance representative.

Item	Specification
Material code	01440286
Model	GL20-RTU-ECT
IP rating	IP20
Certification	CE & UL

Power supply	
Rated voltage of terminal input power supply	24 VDC (20.4 VDC to 28.8 VDC)
Rated current of terminal input power supply	0.6 A (typical value: 24 V)
Rated voltage of bus input power supply	5 VDC (4.75 VDC to 5.25 VDC)
Rated current of bus input power supply	2 A (typical value: 5 V)
Power output derating	Operation at ambient temperatures between 45 and 55°C can be achieved by applying a derating of up to 85% (the output current cannot exceed 1.7 A)
Power supply protection	Overcurrent, reverse-connection and surge protection
Ambient operating temperature	–20°C to 55°C
Ambient operating humidity	<95% RH, non-condensing
Atmosphere	Free from corrosive gases
Ambient storage temperature	–20°C to 60°C (<90% RH, non-condensing)
Altitude	Below 2,000 m (80 kPa)
Pollution degree	PD2
Noise immunity	2 kV on power supply line (Conforms to IEC 61000-4-4)
Overvoltage category	II
EMC immunity level	Zone B, IEC 61131-2
Vibration resistance	IEC 60068-2-6
Shock resistance	IEC 60068-2-27
Size (WxHxD: mm)	24x100x83

#### **GL20 PROFINET bus coupler**







Note: The bus coupler module supports up to 16 I/O expansion modules. If more than 16 modules are required, an additional GL20-PS2 power supply module is needed. To find the optimal solution, please consult with your local Inovance representative.


Item	Specification
Material code	01440289
Model	GL20-RTU-PN
IP rating	IP20
Certification	CE & UL

Power supply	
Rated voltage of terminal input power supply	24 VDC (20.4 VDC to 28.8 VDC)
Rated current of terminal input power supply	0.6 A (typical value: 24 V)
Rated voltage of bus input power supply	5 VDC (4.75 VDC to 5.25 VDC)
Rated current of bus input power supply	2 A (typical value: 5 V)
Power output derating	Operation at ambient temperatures between 45 and 55°C can be achieved by applying a derating of up to 80% (the output current cannot exceed 1.6 A)
Power supply protection	Overcurrent, reverse-connection and surge protection
Ambient operating temperature	–20°C to 55°C
Ambient operating humidity	<95% RH, non-condensing
Atmosphere	Free from corrosive gases
Ambient storage temperature	–20°C to 60°C (<90% RH, non-condensing)
Altitude	Below 2,000 m (80 kPa)
Pollution degree	PD2
Noise immunity	2 kV on power supply line (Conforms to IEC 61000-4-4)
Overvoltage category	II
EMC immunity level	Zone B, IEC 61131-2
Vibration resistance	IEC 60068-2-6
Shock resistance	IEC 60068-2-27
Size (WxHxD: mm)	24x100x83

#### GL20 digital inputs (PNP/NPN)








Requires external terminal block T024-K and extension cable

ltem	Specification			
Material code	01440381	01440291	01440466	01440378
Model	GL20-0800END	GL20-1600END	GL20-3200END	GL20-3200END-M
IP rating	IP20			
Certification	CE & UL	CE & UL	CE	CE
Ambient temperature	-20 °C to +55 °C			

Power supply				
Rated voltage of bus input power supply	5 VDC (4.75 VDC ~ 5.25 VDC)			
Rated current of bus input power supply	100 mA (typical at 5 V)	100 mA (typical at 5 V)	60 mA (typical at 5 V)	125 mA (typical at 5 V)
Rated voltage of terminal input power supply	N/A			
Rated current of terminal input power supply	N/A			
Module hot swap function	Not supported			

Input					
Input mode	Digital input	Digital input			
Input type	Source/Sink t	type (PNP/NPN)			
Number of input channels	8	16	32	32	
Input voltage class	24 VDC±10%	o (21.6 VDC to 26.4 VDC)			
Input current (typical)	4 mA (typical	4 mA (typical value at 24 V)			
ON voltage	> 15 VDC	> 15 VDC			
OFF voltage	< 5 VDC	< 5 VDC			
Hardware response time (ON/OFF)	100 us/100 us	100 us/100 us			
Software filter time	Supported	Supported			
Input impedance	Reference value 5.3 k to 5.6 k				
Isolation	Yes	Yes			
Protective functions	/	/			

## GL20 digital outputs (PNP)







Item	Specification	
Material code	01440380	01440292
Model	GL20-0008ETP	GL20-0016ETP
IP rating	IP20	
Certification	CE & UL	CE & UL
Ambient temperature	-20°C to +55°C	

Power supply	
Rated voltage of bus input power supply	5 VDC (4.75 VDC ~ 5.25 VDC)
Rated current of bus input power supply	85 mA (typical value at 5 V)
Rated voltage of terminal input power supply	24 VDC (20.4 VDC to 28.8 VDC)
Rated current of terminal input power supply	2 A (typical value at 24 V)
Module hot swap function	Not supported


Output	
Output mode	Digital output, transistor high-side output
Output type	Source type (PNP)
Number of output channels	8 16
Output voltage class	24 VDC±10% (21.6 VDC to 26.4 VDC)
Output load (resistive load)	0.5 A/point, 4 A/module
Output load (inductive load)	7.2 W/point, 24 W/module
Output load (lamp load)	5 W/point, 18 W/module
Hardware response time (ON/OFF)	100 μs/100 μs
Leakage current upon OFF	10 μΑ
Switching frequency	100 Hz for resistive load, 0.5 Hz for inductive load, 10 Hz for lamp load
Isolation	Yes
Protective functions	Short circuit and overcurrent protection

### GL20 digital outputs (NPN)





12 mm



GL20-0032ETN




Requires external terminal block T024-K and extension cable

Item	Specification			
Material code	01440379	01440293	01440467	01440377
Model	GL20-0008ETN	GL20-0016ETN	GL20-0032ETN	GL20-0032ETN-M
IP rating	IP20			
Certification	CE & UL	CE & UL	CE	CE
Ambient temperature	-20 °C to +55 °C			

Power supply				
Rated voltage of bus input power supply	5 VDC (4.75 VDC ~ 5.25 VDC)			
Rated current of bus input power supply	100 mA (typical at 5 V) 100 mA (typical at 5 V) 125 mA (typical at 5 V) 125 mA (typical at 5 V)			
Rated voltage of terminal input power supply	24 VDC (20.4 VDC to 28.8 VDC)			
Rated current of terminal input power supply	12 mA (typical value at 24 V)	12 mA (typical value at 24 V)	100 mA (typical value at 24 V)	100 mA (typical value at 24 V)
Module hot swap function	Not supported			

Output				
Output mode	Digital output, transis	Digital output, transistor low-side output		
Output type	Sink type (NPN)			
Number of output channels	8	16	32	32
Output voltage class	24 VDC±10% (21.6 VI	DC to 26.4 VDC)		
Output load (resistive load)	0.5 A/point, 4 A/module	0.5 A/point, 4 A/module	0.5 A/point, 8 A/module	0.5 A/point, 8 A/module
Output load (inductive load)	7.2 W/point, 24 W/module	7.2 W/point, 24 W/module	7.2 W/point, 48 W/module	7.2 W/point, 48 W/module
Output load (lamp load)	5 W/point, 18 W/module	5 W/point, 18 W/module	5 W/point, 36 W/module	5 W/point, 36 W/module
Hardware response time (ON/OFF)	100 μs/100 μs			
Leakage current upon OFF	10 µA			
Switching frequency	100 Hz for resistive lo	100 Hz for resistive load, 0.5 Hz for inductive load, 10 Hz for lamp load		
Isolation	Yes	Yes		
Protective functions	Short circuit and over	rcurrent protection		

#### GL20 digital inputs (PNP/NPN) & outputs (NPN)



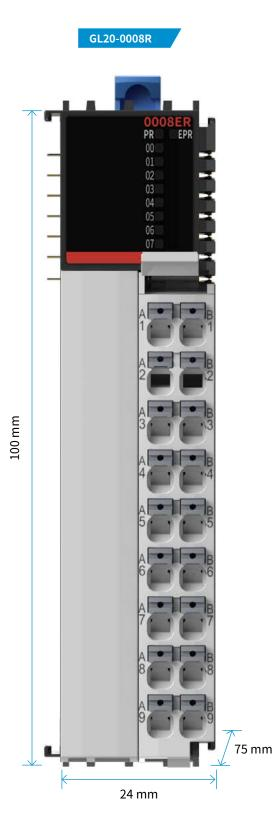
Item	Specification	
Material code	01440339	01440290
Model	GL20-0808ETN	GL20-3232ETN-M
IP rating	IP20	
Certification	CE & UL	CE
Ambient temperature	-20°C to +55°C	

Power supply		
Rated voltage of bus input power supply	5 VDC (4.75 VDC ~ 5.25 VDC)	
Rated current of bus input power supply	85 mA (typical at 5 V)	250 mA (typical at 5 V)
Rated voltage of terminal input power supply	24 VDC (20.4 VDC ~ 28.8 VDC)	
Rated current of terminal input power supply	12 mA (typical value at 24 V)	24 mA (typical value at 24 V)
Module hot swap function	Not supported	

Input		
Input mode	Digital input	
Input type	Sink type (NPN)	Source/Sink type (PNP/NPN)
Number of input channels	8	32
Input voltage class	24 VDC $\pm 10\%$ (21.6 VDC to 26.4 VDC)	
Input current (typical)	4 mA (typical value at 24 V)	
ON voltage	> 15 VDC	
OFF voltage	< 5 VDC	
Hardware response time (ON/OFF)	100 us/100 us	
Software filter time	Supported	
Input impedance	Reference value 5.3 k to 5.6 k	
Isolation	Yes	
Protective functions	/	

Output		
Output type	Digital output, transistor low-side output	
Output method	Sink type (NPN)	
Output channel	8	32
Output voltage class	24 VDC $\pm$ 10% (21.6 VDC to 26.4 VDC)	
Output load (resistive load)	0.5 A/point, 4 A/module	0.5 A/point, 8 A/module
Output load (inductive load)	7.2 W/point, 24 W/module	7.2 W/point, 48 W/module
Output load (lamp load)	5 W/point, 18 W/module	5 W/point, 36 W/module
Hardware response time ON/OFF	100 us/100 us	
Leakage current upon OFF	10 uA	
Switching frequency	100 Hz for resistive load, 0.5 Hz for inductive load, 10 Hz for lamp load	
Isolation	Yes	
Protective functions	Short circuit and overcurrent protection	

## **Relay outputs**




Item	Specification
Material code	01440334
Model	GL20-0008R
IP rating	IP20
Certification	CE & UL
Ambient temperature	-20°C to +55°C

Power supply	
Rated voltage of bus input power supply	5 VDC (4.75 VDC ~ 5.25 VDC)
Rated current of bus input power supply	85 mA (typical at 5 V)
Rated voltage of terminal input power supply	24 VDC (21.6 VDC ~ 26.4 VDC)
Rated current of terminal input power supply	50 mA (typical value at 24 V)
Module hot swap function	Not supported

Output	
Output type	Digital output, relay output
Output method	Dry contact
Output channel	8
Output voltage level	250 V AC/30 VDC
Output load (resistive load)	2 A/point, 8 A/module
Output load (inductive load)	1 A/point, 4 A/module
Output load (lamp load)	30 W/point, 120 W/module
Hardware response time ON/OFF	About 15ms
Minimum load	5 VDC, 5 mA
On-off level	No more than 6 times per minute (exceeding this will cause the switch to fail or even be damaged)
Whether to isolate	Yes
Output action display	When the output is in the driving state, the output indicator is on (software control)
Output derating	Derating 50% when working at 55°C (at the same time, the output current of ON does not exceed 4A), or derate 10°C when all output points are ON
Protective function	None

## Power supply expansion




Item	Specification
Material code	01440351
Model	GL20-PS2
IP rating	IP20
Certification	CE & UL
Ambient temperature	-20°C to +55°C

Power supply	
Rated voltage of bus output power supply	5 VDC (4.5 VDC to 5.5 VDC)
Rated current of bus output power supply	2 A (typical at 5 V)
Rated voltage of terminal input power supply	24 VDC (20.4 VDC ~ 28.8 VDC)
Rated current of terminal input power supply	0.5 A (typical at 24 V)
Terminal current capacity	4 A max.
24V input anti-reverse	Supported
Power isolation	Not supported

NOTE: The rated current of the internal bus of the coupler is 2 A. If a higher current is required, a combination of the bus coupler and the power supply expansion module GL20-PS2 should be used. Consult with your local Inovance office for correct use of this module.

## GL20 analog inputs & outputs




Item	Specification
Material code	01440288
Model	GL20-4AD
IP rating	IP20
Certification	CE & UL
Ambient temperature	-20 °C to +55 °C

Power supply	
Rated voltage of bus input power supply	5 VDC (4.75 VDC to 5.25 VDC)
Rated current of bus input power supply	120 mA (typical value at 5 V)
Rated voltage of terminal input power supply	24 VDC (20.4 VDC to 28.8 VDC)
Rated current of terminal input power supply	50 mA (typical value at 24 V)
Hot swapping function	Not supported

Input		
Input mode	Analog input	
Input type	Voltage/Current	
Number of input channels	4	
Resolution	16-bit	
Conversion time	60 us/channel	
Voltage input range	$\pm10$ V, 0 V to 10 V, $\pm5$ V, 0 V to 5 V, 1 V to 5 V	
Voltage input impedance	1 ΜΩ	
Voltage input precision (25°C )	$\pm$ 0.1% (full range)	
Voltage input precision (full temperature range)	$\pm$ 0.2% (full range)	
Voltage input limit	±15V	
Voltage input diagnosis	Open-circuit detection not supported	
Current input range	$\pm$ 20 mA, 0 mA to 20 mA, 4 mA to 20 mA	
Current sampling impedance	250 Ω	
Current input precision (25°C )	$\pm$ 0.1% (full range)	
Current input precision (full temperature range)	$\pm$ 0.2% (full range)	
Current input limit	Transient: $\pm$ 30 mA; Average: $\pm$ 24 mA	
Current input diagnosis	Open-circuit detection supported only when input current configured as 4 mA to 20 mA	
Isolation	Partially isolated (The power supply is isolated from the interface. The interface is isolated from the bus, but interface channels are not isolated from each other.)	

#### 16-bit resolution




Item	Specification
Material code	1440287
Model	GL20-4DA
IP rating	IP20
Certification	CE & UL
Ambient temperature	-20 °C to +55 °C

Power supply	
Rated voltage of bus input power supply	5 VDC (4.75 VDC to 5.25 VDC)
Rated current of bus input power supply	120 mA (typical value at 5 V)
Rated voltage of terminal input power supply	24 VDC (20.4 VDC to 28.8 VDC)
Rated current of terminal input power supply	100 mA (typical value at 24 V)
Hot swapping function	Not supported

Output			
Output mode	Analog output		
Output type	Voltage/Current		
Number of output channels	4		
Resolution	16-bit		
Conversion time	60 us/channel		
Voltage output range	$\pm10$ V, 0 V to 10 V, $\pm5$ V, 0 V to 5 V, 1 V to 5 V		
Voltage output load	1 kΩ		
Voltage output precision (25°C )	$\pm$ 0.1% (full range)		
Voltage output precision (full temperature range)	±0.5% (full range)		
Voltage output diagnosis	Open-circuit detection and over-temperature protection supported		
Current output range	0 mA to 20 mA, 4 mA to 20 mA		
Current output load	0 Ω to 600 Ω		
Current output precision (25°C )	$\pm$ 0.1% (full range)		
Current output precision (full temperature range)	$\pm$ 0.5% (full range)		
Current output diagnosis	Open-circuit detection and over- temperature protection supported		
Isolation	Partially isolated (The power supply is isolated from the interface. The interface is isolated from the bus, but interface channels are not isolated from each other.)		

16-bit resolution

### GL20 temperature detection




24-b	it	reso	lution

Item	Specification
Material code	01440338
Model	GL20-4TC
IP rating	IP20
Certification	CE & UL
Ambient temperature	-20°C to +55°C

Power supply	
Rated voltage of bus input power supply	5 VDC (4.75 VDC ~ 5.25 VDC)
Rated current of bus input power supply	85 mA (typical at 5 V)
Rated voltage of terminal input power supply	24 VDC (20.4 VDC ~ 28.8 VDC)
Rated current of terminal input power supply	100 mA (typical at 24 V)
Module hot swap function	Not supported
24V input anti-reverse	Supported

Input	
Input channels	4 way
Digital resolution	24 bit
Display sensitivity	0.1°C, 0.1°F
Input terminal	Thermocouple input, thermocouple type: B, E, N, J, K, R, S, T
Compensation method	Internal cold junction compensation
Accuracy (25°C)	(±0.1%)±1°C (±100 mV full scale) + cold junction compensation error. Only ADC sampling accuracy is defined here. For specific temperature measurement accu- racy, see user manual.
Accuracy (operating temperature –20°C to 55°C)	(±0.3%)±1°C (±100 mV full scale) + cold junction compensation error. Only ADC sampling accuracy is defined here. For specific temperature measurement accu- racy, see user manual.
Isolation	Isolation between I/O terminals and power supply. No isolation between channels.
Input action display	None
Input derating	None
Overrun disconnection detection	Support

#### GL20-4PT



#### 24-bit resolution

Item	Specification
Material code	01440337
Model	GL20-4PT
IP rating	IP20
Certification	CE & UL
Ambient temperature	-20°C to +55°C

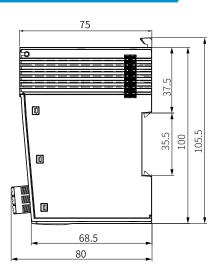
Power supply	
Rated voltage of bus input power supply	5 VDC (4.75 VDC ~ 5.25 VDC)
Rated current of bus input power supply	85 mA (typical at 5 V)
Rated voltage of terminal input power supply	24 VDC (20.4 VDC ~ 28.8 VDC)
Rated current of terminal input power supply	100 mA (typical at 24 V)
Module hot swap function	Not supported
24V input anti-reverse	Supported

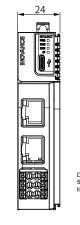
Input	
Input channels	4 way
Digital resolution	24 bit
Display sensitivity	0.1°C, 0.1°F
Input terminal	4-channel thermal resistor input
Sensor type	Рt100, Pt500, Pt1000, Cu100, KTY84, NTC5K , NTC10K.
Wiring	Two-wire/three-wire
Accuracy (25°C)	(±0.1%), (0 mV to 1000 mV full scale). Only ADC sampling accuracy is defined here. For specific temperature measurement accuracy, see user manual.
Accuracy (operating temperature –20°C to 55°C)	(±0.3%), (0 mV to 1000 mV full scale). Only ADC sampling accuracy is defined here. For specific temperature measurement accuracy, see user manual.
The sampling period	250 ms, 500 ms, 1,000 ms /4 channels (configurable by software)
Filter time	0s100s (configurable by software, default 5s)
Isolation	Isolation between I/O terminals and power supply Isolation between channels

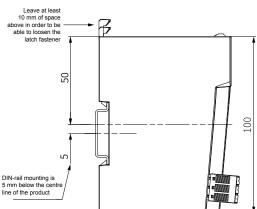
# **External dimensions**

#### GL20 modules and accessories

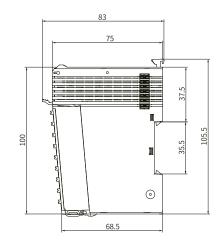
#### GL20-RTU-ECT, GL20-RTU-PN

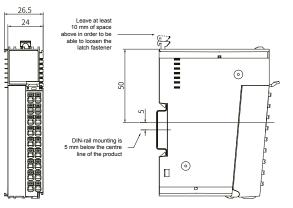




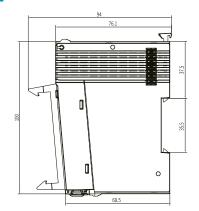


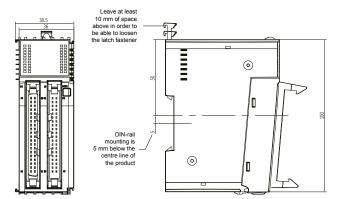
#### GL20-0008R, GL20-3200END, GL20-0032ETN



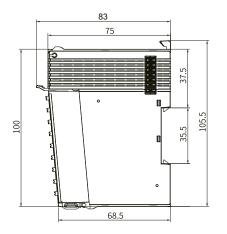


#### GL20-3232ETN-M

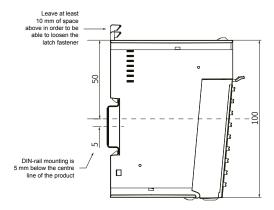




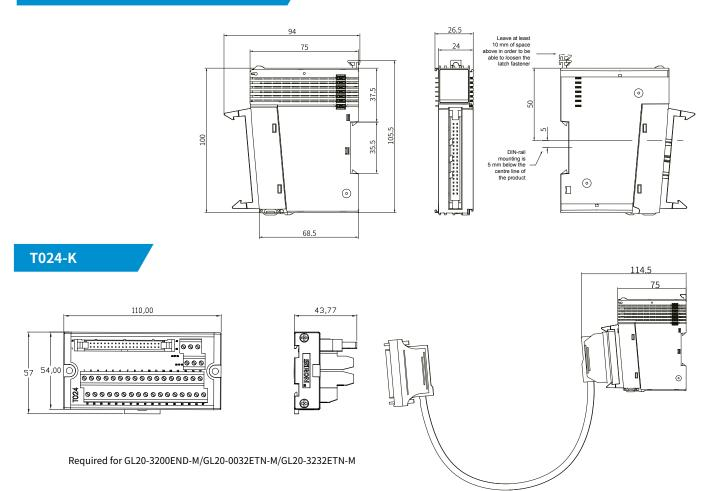
# GL20-1600END, GL20-0800END, GL20-0008ETP, GL20-0016ETP, GL20-0016ETN, GL20-0808ETN, GL20-4AD, GL20-4DA, GL20-4PT, GL20-4TC, GL20-PS2







#### GL20-3200END-M, GL20-0032ETN-M



#### GL20 modules and accessories

Туре	Model	Product code	CE	UL
Bus coupler	GL20-RTU-ECT	01440286	YES	YES
	GL20-RTU-PN	01440289	YES	YES
	GL20-1600END	01440291	YES	YES
	GL20-0800END	01440381	YES	YES
Digital inputs	GL20-3200END	01440466	YES	
	GL20-3200END-M	01440378	YES	
	GL20-0008ETP	01440380	YES	YES
	GL20-0008ETN	01440379	YES	YES
	GL20-0016ETP	01440292	YES	YES
Digital outputs	GL20-0016ETN	01440293	YES	YES
	GL20-0032ETN	01440467	YES	
	GL20-0032ETN-M	01440377	YES	
<b>Relay outputs</b>	GL20-0008ER	01440334	YES	YES
Digital inputs & outputs	GL20-0808ETN	01440339	YES	YES
	GL20-3232ETN-M	01440290	YES	
Analog inputs & outputs	GL20-4AD	01440288	YES	YES
Analog inputs & outputs	GL20-4DA	01440287	YES	YES
Temperature detection	GL20-4PT	01440337	YES	YES
remperature detection	GL20-4TC	01440338	YES	YES
Power supply expansion	GL20-PS2	01440351	YES	YES
	XA3210A-40-L0.5M-01	15310167	YES	
Accessories	XA3210A-40-L2M-01	15310166	YES	
	Т024-К	15020452	YES	

#### Description

EtherCAT slave bus coupler. Up to 16 expansion modules can be added

PROFINET slave bus coupler. Up to 16 expansion modules can be added

Ethernet/IP slave bus coupler. Up to 16 expansion modules can be added (Coming soon)

16 x source (PNP)/sink (NPN) digital inputs module. Input filter from 0.25 ms to 32 ms

8 x source (PNP)/sink (NPN) digital inputs module. Input filter from 0.25 ms to 32 ms

32 x source (PNP)/sink (NPN) digital inputs module. Input filter from 0.25 ms to 32 ms

32 x source (PNP)/sink (NPN) digital inputs module. Input filter from 0.25 ms to 32 ms (Requires T024-K terminal block and extension cable)

8 x source (PNP) transistor outputs module. Response time 100  $\mu$ s

8 x sink (NPN) transistor outputs module. Response time 100 μs

16 x source (PNP) transistor outputs module. Response time 100 µs

16 x sink (NPN) transistor outputs module. Response time 100 µs

32 x sink (NPN) transistor outputs module. Response time 100 µs.

32 x sink (NPN) transistor outputs module. Response time 100 µs. (Requires T024-K terminal block and extension cable)

8 x relay outputs module. Response time 15 ms

 $8\,x\,sink$  (NPN) digital inputs and  $8\,x\,sink$  (NPN) transistor outputs module. Response time 100  $\mu s.$  Input filter from 0.25 ms to 32 ms

32 x source (PNP)/sink (NPN) digital inputs and 32 x sink (NPN) transistor outputs module. Response time 100 μs. Input filter from 0.25 ms to 32 ms. (Requires T024-K terminal block and extension cable)

4 x analog inputs module (Resolution 16 bits, sampling time 250 μs)

4 x analog outputs module (Resolution 16 bits, sampling time 250 μs)

4 x channel thermal resistance inputs temperature detection module (Pt 100, Pt 500, Pt 1000, Cu 100, KTY 84, NTC 5K, NTC 10K)

4 x channel thermocouple inputs temperature detection module (Thermocouple type: B,E,N,J,K,R,S,T)

Power supply expansion module. The rated current of the internal bus of the coupler is 2 A. If a higher current is required, a combination of the bus coupler and the power supply expansion module GL20-PS2 should be used

I/O extension cable - 0.5 m length with 2 FCN connectors (Required for GL20-3200END-M/GL20-0032ETN-M/GL20-3232ETN-M)

I/O extension cable - 2 m length with 2 FCN connectors (Required for GL20-3200END-M/GL20-0032ETN-M/GL20-3232ETN-M)

40PIN MIL screw terminal block (Required for GL20-3200END-M/GL20-0032ETN-M/GL20-3232ETN-M)

# **Driven by technology**

<b>AC drives</b>		MV drives
Single-Axis servos	Multi-Axis servos   Ethercec   Image: Constraint of the serves	<section-header></section-header>
PLCs & HMIs		Electric vehicle inverters



- **\$** : 0-2675-8239
- : @nandeeintertrade
- f : nandeeintertrade
- () : www.nandee.co.th
- : marketing@nandee.co.th sales@nandee.co.th